AN INTRODUCTION TO ELMO: DATA COLLECTION FOR ELECTION OBSERVATION AND BEYOND



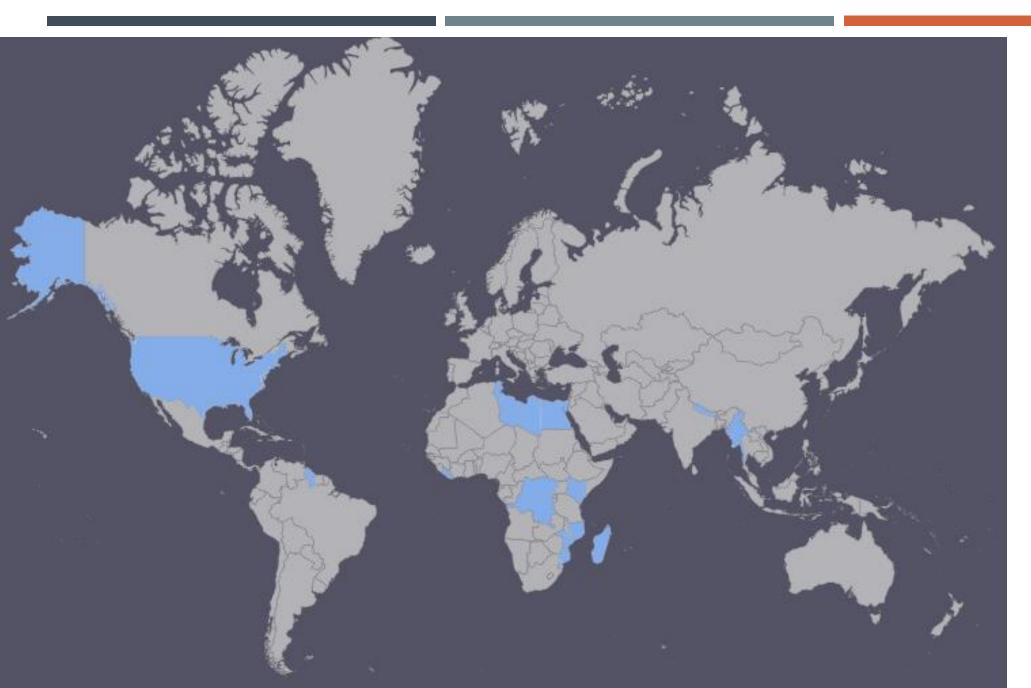
WHAT IS ELMO?

- ELMO is The Carter Center's opensource ELection MOnitoring data collection and reporting system, built specifically with election monitoring in mind.
- As an open source tool, ELMO is also freely available for CSOs and other organizations to use for election observation



WHAT IS ELMO?









- Cherokee Nation
- Libya
- Egypt
- Kenya
- Nepal
- Madagasc ar
- Mozambiq ue
- Tunisia
- DRC

OPEN SOURCE BENEFICIARIES











Coalition on Election Monitoring and Observation in Tanzania

DATA TRANSMISSION







BEYOND ELECTION OBSERVATION

- Human rights monitoring
 - Burundi
 - Syria
 - DRC
- Public surveys
 - Ebola awareness in Liberia
- Monitoring and evaluation
 - Carter Center Trachoma Program

! Polling



Tunisia Parliamentary 2014

| User/Team | | | | | | |
|---|---------------------|------------------------|----------|-----------|----------|--|
| Observation Time | | | | | | |
| 1. Record your GPS location: If using a tablet, press the button which says "Record Location" and wait | | | | | | |
| for the GPS coordinates to be recorded. | | | | | | |
| 2. * Geographic Area Designation: | North | South | East | West Ce | entral | |
| 3. * Constituency: | Ariana | Ben Arous | Beja | Bizerte | El Kef | |
| | Gabes | Gabes Gafsa Jendouba K | | Kairouan | Kairouan | |
| | Kasserine | Kebili | Mahdi | a Manouk | oa | |
| | Medenine Monastir | | ir Na | beul Sfax | | |
| | Sidi Bouzid Siliana | | Sous | sse Tatao | uine | |
| | Tozeur | Tunis | Zaghouar | า | | |
| 4. * Center ID: | | | | | | |
| 5. * Is the center in an urban or rural area? | Urban | Rural | | | | |
| 6. * Number of stations at the center: | | | | | | |
| If the center and the station are the same, please answer "1." | | | | | | |
| 7. * Were there obstacles or barriers on the way to the center that could have inhibited general public access? | Yes | No | | | | |
| ANSWER ONLY IF Question #7 is equal to "Yes" | | | | | | |
| 8. If 'yes', describe: | | | | | | |
| Describe the barriers to public access and to what extent it affected voter | | | | | | |
| franchise. Examples of barriers might include distance from villages or a | | | | | | |
| dysfunctional bridge. | | | | | | |

Report: 2A1. Polling Summary

Generated at Dec 03 2015 04:50

Mission Tunisia Parliamentary 2014

Form Polling
Total Submissions 344

Non-reporting Observers STAFF MEMBER 1, STAFF MEMBER 2

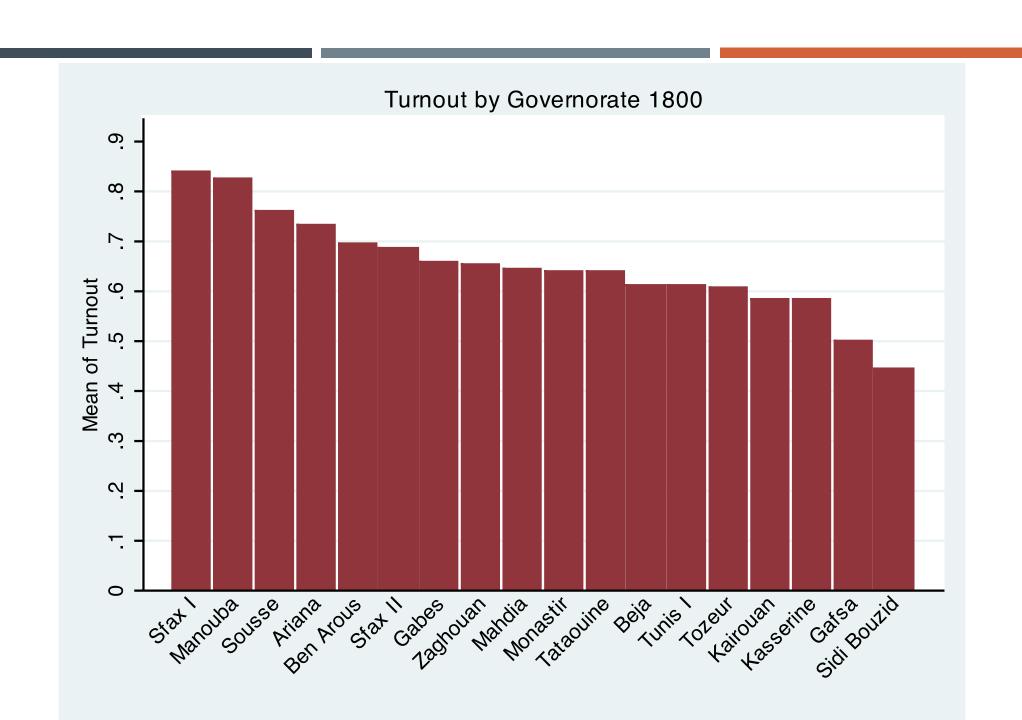
| | | North | South | East | West | Central | |
|----|--|---|-------------|-----------|------------|------------|--|
| #2 | Geographic Area Designation: | 29.1% (100) | 29.9% (103) | 5.8% (20) | 10.2% (35) | 25.0% (86) | |
| | | Provinces | | | | | |
| #3 | Constituency: | Ariana: 2.9% (10) , Ben Arous: 4.1% (14) , Beja: 3.2% (11) , Bizerte: 4.1% (14) , Kef: 3.5% (12) , Gabes: 2.6% (9) , Gafsa: 2.9% (10) , Jendouba: 3.5% (12) , Kairouan: 3.2% (11) , Kasserine: 3.5% (12) , Kebili: 3.8% (13) , Mahdia: 2.9% (Manouba: 2.9% (10) , Medenine: 3.2% (11) , Monastir: 3.8% (13) , Nabeul: 5.5% (19) , Sfax: 9.3% (32) , Sidi Bouzid: 2.6% (9) , Siliana: 3.5% (12) , Sousse: 3.2% (11) , Tataouine: 4.4% (15) , Tozeur: 3.5% (12) , Tunis: 14.8% (51) , Zaghouan: 3.2% (11) | | | | | |
| | | Urban | Rural | | | | |
| #5 | Is the center in an urban or rural area? | 61.9% (213) | 38.1% (131) | | | | |
| | | Average | Minimum | Maximum | | | |
| #6 | Number of stations at the center: See dependent questions #10, #11 | 4.0 | 1.0 | 9.0 | | | |
| | | Yes | No | | | | |
| #7 | Were there obstacles or barriers on the way to the center that could have inhibited general public access? See dependent question #8 | 0.3% (1) | 99.7% (343) | | | | |

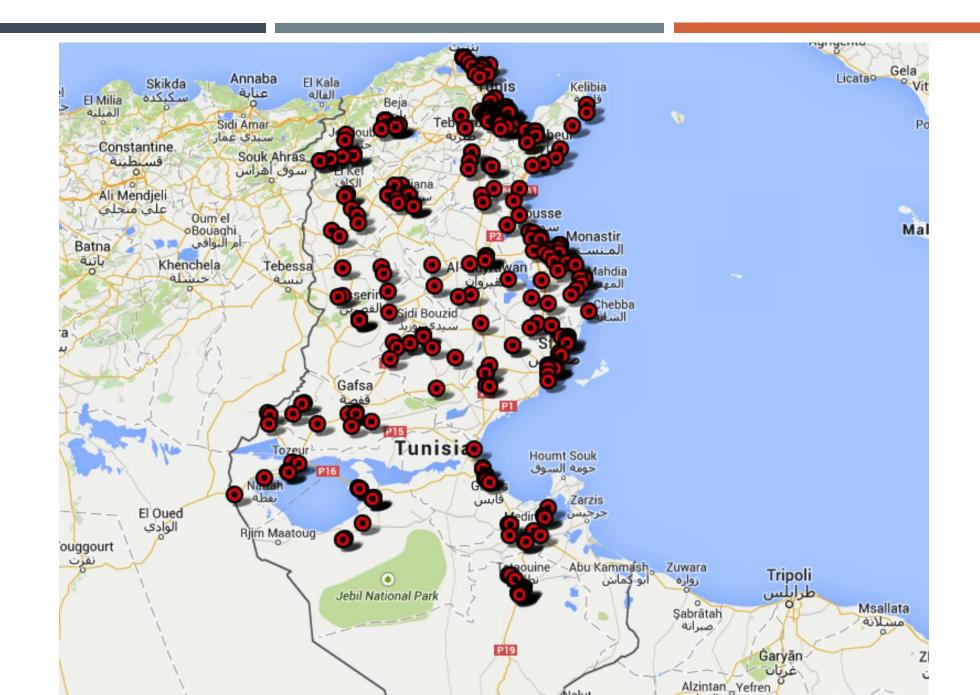
| | | Average | Minimum | Maximum |
|-----|---|---------|---------|---------|
| #22 | Number of registered voters: | 556.8 | 372.0 | 600.0 |
| #23 | Approximate number of voters who have voted by time of arrival: | 404.4 | 208.0 | 519.0 |
| #24 | Number of ballots received: | 592.0 | 277.0 | 704.0 |
| #25 | Number of unused ballots: | 188.3 | 24.0 | 310.0 |
| #26 | Number of ballots in box: | 404.0 | 208.0 | 519.0 |
| #27 | Number of invalid ballots: | 12.5 | 0.0 | 57.0 |
| #28 | Number of blank ballots: | 7.1 | 0.0 | 28.0 |
| #29 | Number of valid ballots: | 387.7 | 202.0 | 517.0 |
| #30 | Number of spoiled ballots: | 1.7 | 0.0 | 7.0 |
| #31 | Number of challenged ballots: | 0.1 | 0.0 | 2.0 |

Polling Procedures

How closely did procedures adhere to regulations?

| | Fully | Adequately | Inadequately | Not at all | Not observed |
|---------------------------|----------------|----------------|--------------|------------|----------------|
| Checking for Ink | 75.6% (260) | 18.9% (65) | 1.2% (4) | 2.0% (7) | 2.3% (8) |
| Voter ID | 87.2% (300) | 10.8% (37) | 0.0% (0) | 0.0% (0) | 2.0% (7) |
| Checking under veils | 7.0% (24) | 2.0% (7) | 0.0% (0) | 0.0% (0) | 91.0% (313) |
| Signing the voter list | 90.1% (310) | 6.7% (23) | 0.6% (2) | 0.0% (0) | 2.6% (9) |
| Inking fingers | 83.1% (286) | 13.7% (47) | 1.2% (4) | 0.0% (0) | 2.0% (7) |
| Ballot Stamping | 93.6% (322) | 4.4% (15) | 0.0% (0) | 0.0% (0) | 2.0% (7) |
| Voter Instruction | 45.6% (157) | 35.5% (122) | 9.9% (34) | 4.9% (17) | 4.1% (14) |
| Ballot Casting | 82.3% (283) | 14.0% (48) | 1.2% (4) | 0.3% (1) | 2.3% (8) |
| Assisted Voting | 16.3% (56) | 6.1% (21) | 1.2% (4) | 0.6% (2) | 75.9% (261) |
| Spoiled Ballot Procedures | 9.9% (34) | 2.0% (7) | 0.0% (0) | 0.0% (0) | 88.1% (303) |





ELMO for Election Readiness

Do voters have ID cards?

- What was the turnout for polling station X/district Y?
- Does polling station X have the necessary materials?
- To what degree has intimidation affected district X?
- How many invalid ballots have been counted at polling station X?

ELMO for Election

Readiness

- EMBs are interested in a lot of the same information that interests observers.
- Anticipation and readiness are key to good election risk management.
- Having good information on a variety of variables is key to election readiness.
- There is a great need for information to be delivered quickly, which grows as an election day draws closer.





DEMO



LEARN MORE

WEB: www.getelmo.org

EMAIL: info@getelmo.org